COMMERCIAL WALL MOUNT TOUCHLESS COMMERCIAL AUTOMATIC SENSOR FAUCET SPECIFICATIONS

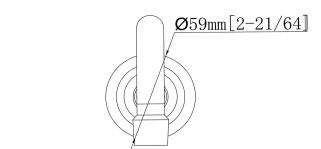


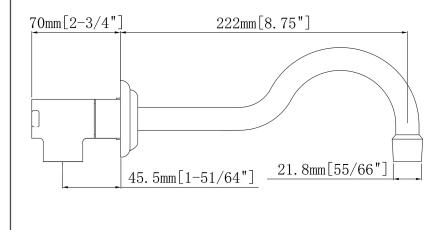
Technical Information


Installation Type: Wall Mounted Installation Holes: One Hole Valve Type: Ceramic Valve Suitable water pressure: 0.3-1.2MPa Temperature of environment: 1-45 °C (cold & hot water) Power: AC/DC Dia of inlet/outlet pipe: G1/2" Inductive distance: 12-15 cm

Overview









All dimensions and specifications are nominal and may vary. Use actual products for accuracy in critical situations.

